

# The evolution of optical networks in a 5G world

Andrew Lord (Head of BT Optical Research)



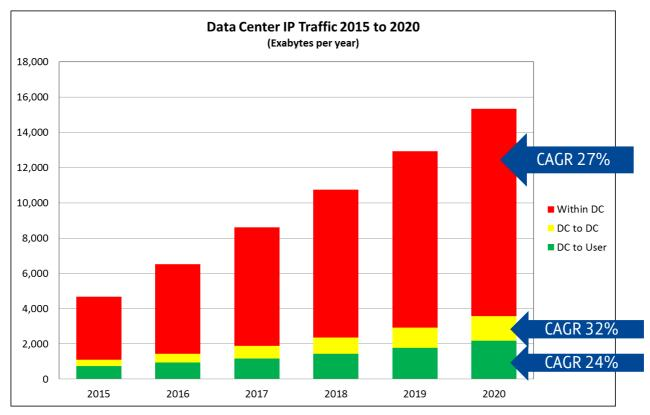


- 5G drivers
- BT network drivers
- Optical network architectures in the light of 5G
- EU Metro-Haul project
- Conclusions

- Acknowledgements
  - My BT team
  - Metro-Haul EU project partners



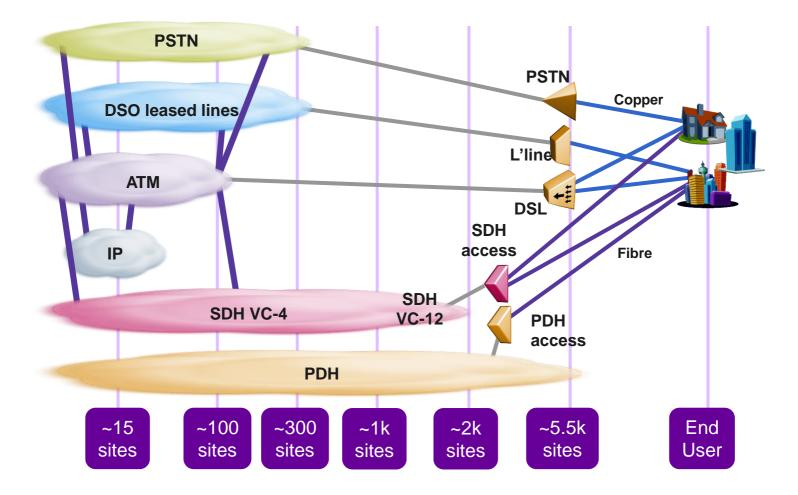




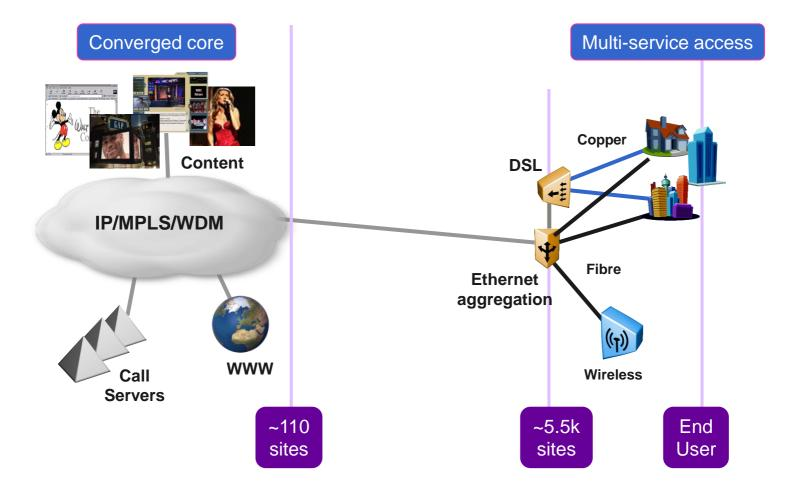
Source: Cisco CGI, 2015-2020

BT still reporting 40%+ traffic growth

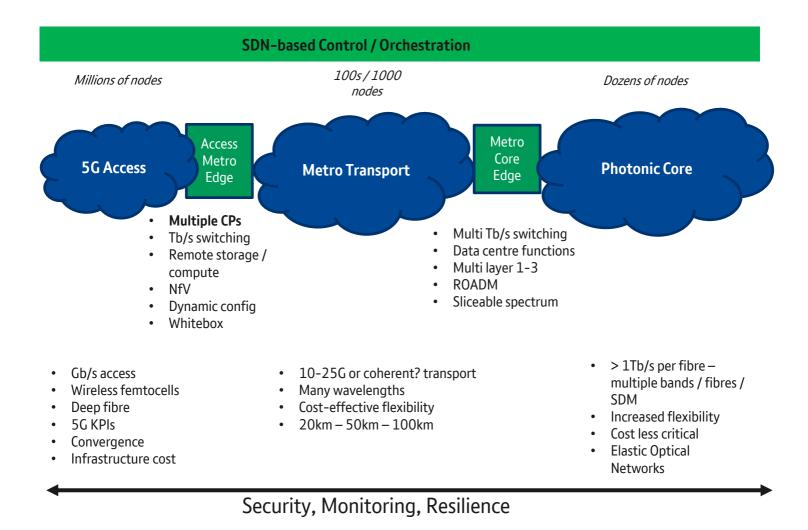






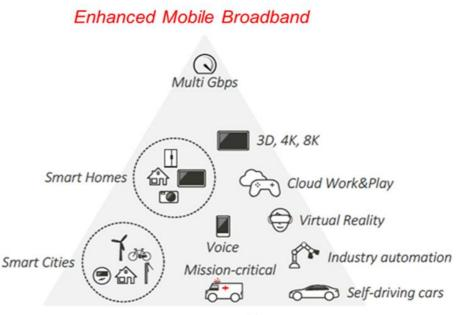


### BT Network bottle-necks / challenges



# **BT SG PPP** published KPIs and Use Cases

- 1000 times higher mobile data volume per geographical area
- 10 to 100 times higher typical user data rate
- 10 times lower energy consumption
- End to end latency < 1ms</li>
- Scalable management framework enabling fast deployment of novel applications
- Reduction of the network management OPEX by at least 20% compared to today



Massive Internet of Things or Massive Machine Type Communication Ultra -reliable and Low Latency Communication

#### https://5g-ppp.eu/kpis/



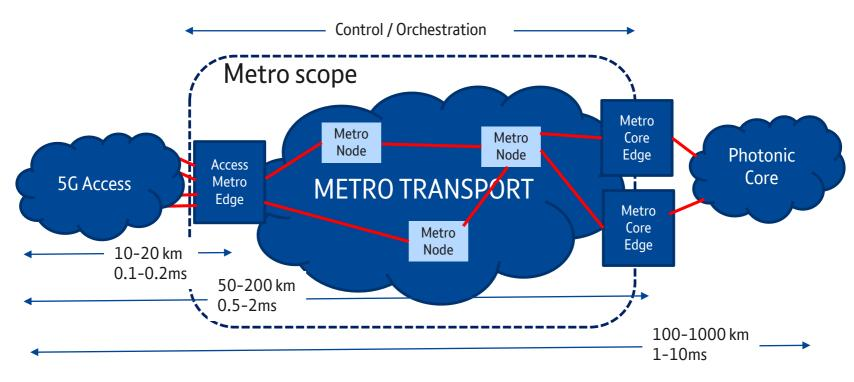
36 months, started June 2017, BT-led (partners inc. UoB, Telefonica, Tel Ital, Nokia, Adva...) Architect and design cost-effective, energy-efficient, agile and programmable metro networks, scalable for 5G access and future requirements, encompassing the design of alloptical metro nodes (including full compute and storage capabilities), which interface effectively with both 5G access and multi-Tbit/s elastic core networks.

- 100x more 5G capacity supported over the same optical fibre infrastructure
  - Note this includes metro network bandwidth savings from service offload at the edge
- 10 times less energy consumption
- Latency-aware metro network in which latency-sensitive slices are handled at the metro edge ensuring the metro network adds no additional latency
- End to end SDN-based management framework enabling fast configuration time to set up or reconfigure services handing 5G applications. Specifically 1 minute for simple network path set-up and 10 minutes for full installation of a new VNF and 1 hour for setting up a new virtual network slice.
- Reduction in CAPEX by a factor of 10, plus a reduction in OPEX of at least 20%

Key goal is to demonstrate these 'optical' KPIs and then show how they are essential to achieve '5G' KPIs







Access Metro Edge Node (AMEN) – multiple ubiquitous access technologies, cloud enabled (storage, compute) Metro Transport Network – metro node: pure transport

Metro Core Edge Node (MCEN) – Larger cloud capabilities

Metro Control Plane – full orchestration





Vertical	Use Case	CoS	
Media and Entertainment	Content Delivery Network	eMBB	
	Live TV Distribution	eMBB + URLLC	
	6DoF Virtual Reality	eMBB + URLLC	
	Crowdsourced Video Broadcasts	URLLC	
Cloud Services	Service Robotics	eMBB + URLLC	
	Enterprise Access with NG Ethernet	BB + URLLC	
Utilities	mIoT Utility Metering	mloT	
Automotive	ITS and Autonomous Driving	eMBB + URLLC	
Industry 4.0	Smart Factories	eMBB + URLLC + mIoT	
Public Safety and Environment	RT LL Object Tracking and Security -	URLLC	
Operator orientated	Secure SDN Control. Video Distribution BB + URLLC		

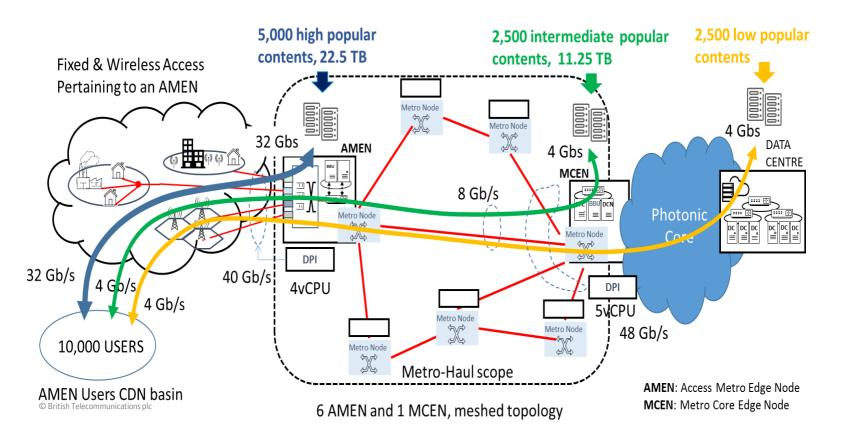
- 3GPP definition is assumed
- Enhanced Mobile Broad Band (eMBB)
- Massive Internet of Things (mIoT)
- Ultra Reliable Low Latency Connections (URLLC).







- In the vision of Metro-Haul network architecture
  - · CDN caches popular video contents at AMENs and MCENs.
  - Main functions located at AMENs and MCENs to enable efficient video caching and delivery are Storage capacity, Video interfaces to deliver video contents and Traffic inspection capabilities.



# BT Mapping onto Metro-Haul architecture

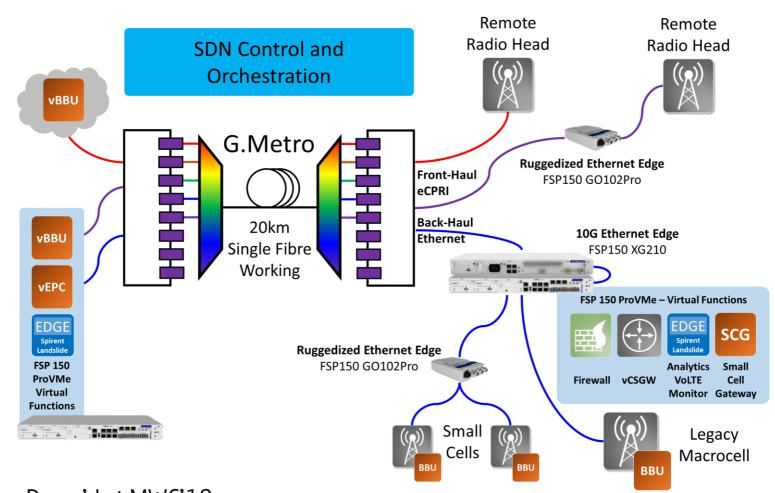


Task	Throughput		Storage		Computing capacity		
	AMEN	MCEN	Optical	AMEN	MCEN	AMEN	MCEN
UHD/4K/8K video streaming	32Gb/s	24Gb/s	Nx10Gb/s	22.5TB	11.25TB	-	-
Video traffic inspection, analysis and cache reconfiguration	40Gb/s	48Gb/s	10Gb/s	-	-	4 vCPU	5 vCPU
Peak-hours/Flash crowd phenomenon	32Gb/s	24Gb/s		-	-	-	-

Task	Monitoring and Data analytics	Management, Control and e2e Orchestration
UHD/4K/8K video streaming		Fast recovery mechanisms (protection and restoration)
Video traffic inspection, analysis and cache reconfiguration	5	Local and Global reconfiguration of virtual cache
Peak-hours/Flash crowd phenomenon	Traffic monitoring for fast detection of a flash crowd phenomenon	Local and global reconfiguration of virtual cache

### BT Early Example – 5G Network Slicing demo





#### Demo'd at MWC'18

© British Telecommunications plc

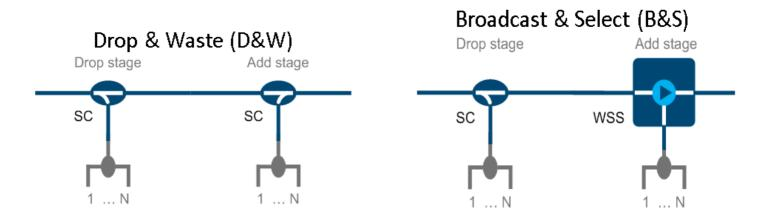
# **BT** Metro networks – ripe for innovation

- Vast numbers of femtocells needed to provide future 5G bandwidth
- Backhaul = deep fibre
  - Potentially hundreds of 10G + circuits over shortish range (20km typical)
- Requirements will be
  - Ultra cost effective optical transport (Facebook talk about 1Gb/s = 1\$ for IDC.)
  - Short reach DWDM
  - · Some dynamic / optical switching capability
- Existing WSS WAY too expensive
- Recent research starting to focus on this critical area
  - PON-based technology?
  - New modulation schemes PAM4 and others focused on chromatic dispersion tolerance
  - Novel optical filters
  - · Filtered and filterless (and hybrid) networks
  - Fixed vs tunable lasers? G.Metro?

#### But we will need v low cost, short range, flexible high speed DWDM

## BT Types of metro optical network

- Main requirement here is **very low cost** 10G-25G WDM with limited reach (<50km) and some switching. Low cost coherent 100G transport also needs deep research.
- Architecture
  - · Meshed, chains, horse shoes...
  - Traffic flows expected to be hubbed from the Access Metro Nodes to the Metro Core node
  - Resilience increased streamed traffic likely to mean increased resilience requirements
- Flexibility optical switching technology
  - Considerable attention to filterless network architectures requiring coherent transmission
  - · Fixed filter approaches AWG etc) or cost effective WSS filters with some flexibility
  - C+L band




# **BT** Integrated silicon photonics



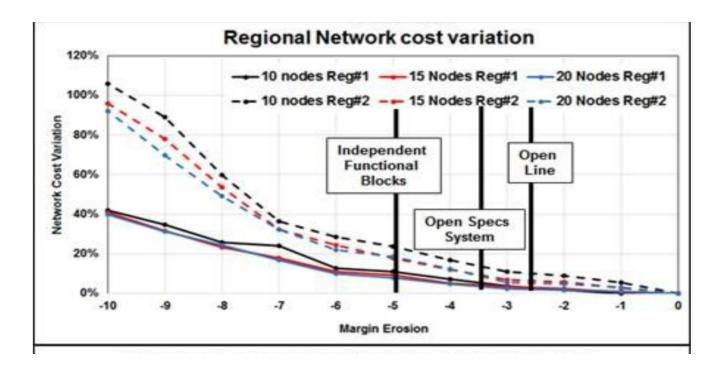
- Ericsson technology
- Integration onto chips will enable huge cost reduction
- Performance doesn't have to match LCoS-based WSS
- 200 mm wafer realization



#### With CNIT...turned into a whitebox optical switch allowing fast open innovation



## BT Disaggregation penalty not significant in metro



M1E.2 OFC 'Margin requirement of disaggregating the DWDM transport system and its consequence on application economics' Ciena

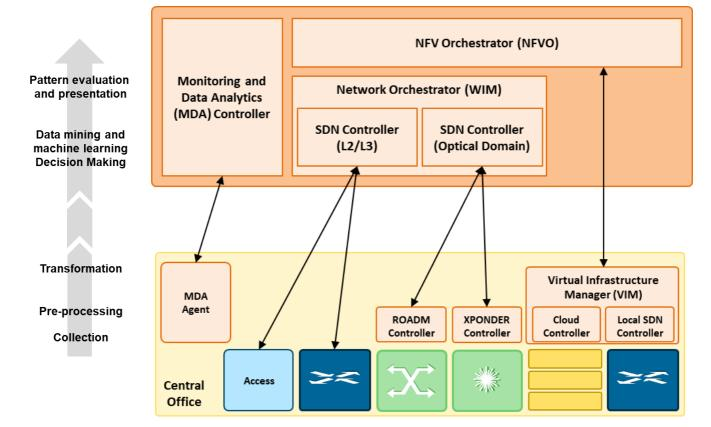




- Management of complex systems requires appropriate monitoring
- In 5G networks, KPI assurance is required, and so monitoring takes on an even more critical role
- Wide range of resources need monitoring
  - Optical layer, Packet layer (L2, 3)
  - 5G clients
  - Data Center functions
- Monitoring requirement becomes real time
- Fast decisions need to be made to respond to dynamic situations (new services or performance variations)
- Monitoring needs to be incorporated into the overall Control architecture
- Metro-Haul has a large topic studying this headed up by UPC (Universitat Politècnica de Catalunya)



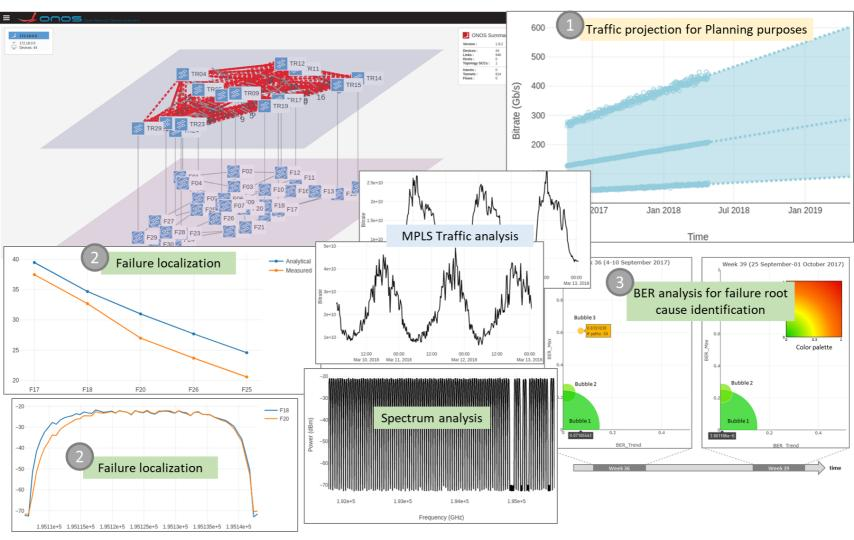




- MDA agent collects monitoring data from all the different sources, process them locally and conveys data to the MDA controller.
- **COM** = Control, Orchestration and Management







© British Telecommunications plc



- Huge current hype around this subject
- · Concept relates to huge, unpredictable data sets
- Networks have potentially hundreds of nodes, each generating a huge amount of monitoring data
  - · Every optical and electrical component on every board
  - Every sub-system, transceiver, EDFA, WSS...
  - Every network component, equipment card, rack, shelf...
- Can all this data be harnessed together to analyse and predict overall network performance
- Potentially TOO much data for a 'linear' analysis ?
- · Machine Learning could assist in optimising performance and providing warnings of future problems
- Issues
  - · Is there sufficient data for the ML algorithm to learn?
  - · Is the data available from the DCN control that manages the network
  - · If the algorithm makes a wrong prediction, that might be catastrophic for a Carrier Class network
  - · Vendors don't have networks to trial the algorithms they have developed
  - There is no explanation 'why' a specific decision is arrived at

# Area needs some careful analysis to see if conventional 'linear' analysis isn't sufficient





- Continued bandwidth growth means continued pressure on optical networks
- Focus moved discernibly from core to metro though both need attention
- 5G requires radical changes to networks
  - Intelligence to handle KPIs
  - Dynamic capability
  - Extended monitoring
  - Deep fibre cost effective transport
- Whitebox could definitely have a role in the metro
- Machine Learning still not certain

• One thing IS for certain – plenty of optical network research still left to do!

# THANK YOU

